Graduate School of Medicine (Doctoral Program)

Student Application Guidelines

National University Corporation
Shiga University of Medical Science

Table of Contents

Admission Policy, etc.	1
Student Application Guidelines	
Number of Students to Be Admitted	4
Eligibility for Applicants	
Application Procedure	5
Selection Method, etc.	7
Result Announcement	8
Enrollment Registration	9
Screening of Eligibility for Application	10
Handling of Private Information	11
Campus Map	12
Enrollment	
Purpose	13
Structure	
List of Classes and Number of Credits	14
Major Study Themes of Faculty	15
Study Guide	
Special Exception of Education Methods	16
Grant of Academic Degree	
Appendix 1: List of Classes and Number of Credits	17
Appendix 2: Major Study Themes of Faculty	22

Admission Policy, etc.

Admission Policy (Policy for Admitting Students)

Desired Students:

- 1. Those who are motivated to contribute to the progress and development of medicine and health care through scientific exploration in the fields of medicine, health care, life science, and medicine-related interdisciplinary fields.
- 2. Those who have international perspectives and a passion to play an active role in the world.
- 3. Those who have respect for life and high ethical standards.
- 4. Those who are motivated to play an active role as a leader to overcome diseases in a wide range of fields in industry-academia-government.

Student Selection

[Advanced Medical Science Course, Advanced Medicine for Clinicians Course, Interdisciplinary Medical Science and Innovation Course]

- 1. The Graduate School conducts a General Medicine and Life Science examination that separately tests students' fundamental understanding and thinking abilities in the following areas: medicine, health care and life science, and medicine-related interdisciplinary areas.
- 2. We also conduct a foreign language examination (English) to measure students' global sense and their ability to express themselves.
- 3. In addition to the two abovementioned examinations, candidate students must undergo an interview that confirms their passion for research, cooperative abilities, and high ethical standards.

[NCD Epidemiology Leader's Course]

- 1. We conduct an essay examination to test applicants' basic knowledge about reducing the incidence of Non-Communicable Diseases (NCD).
- 2. We conduct a foreign language examination (English) to measure students' global sense and their ability to express themselves.
- 3. In addition to the two abovementioned examinations, candidate students must undergo an interview that confirms their passion for research, cooperative abilities, high ethical standards, and language ability.
- 4. We evaluate candidates by their submissions to confirm their passion for reducing the incidence of NCD in the world, doing research, and developing their language abilities.

Curriculum Policy (Policy for Organizing and Executing Curriculum)

 By establishing four courses at our Graduate School, we provide students with an organically systematized interdisciplinary education as well as research opportunities offered by our entire teaching staff. In addition, multiple teachers shall be responsible for each student in our Graduate School.

Admission Policy, etc.

- 2. The Graduate School stipulates several required and elective subjects.
 - 2-1. *The Advanced General Medicine and Technical Seminar* cultivates the expertise and research skills required to become a medical researcher.
 - 2-2. *Introduction to Epidemiology and Medical Statistics* fosters the knowledge of epidemiology and statistics that is necessary to conduct medical research.
 - 2-3. A seminar on the Integration of Fundamental Knowledge and Clinical Research cultivates students' knowledge and ways of thinking beyond the scope of fundamental and clinical studies.
 - 2-4. *Introduction to Ethics in Medicine and Life Science* cultivates students' knowledge and standards in the fields of medical ethics, bioethics, and research ethics.
 - 2-5. *Elective Subjects* foster students' ability to independently conduct research by utilizing their most advanced knowledge in their areas of specialization, and their research skills.
- 3. Each course provides its own characteristic subjects as indicated below:
 - 3-1. The Advanced Medical Science Course fosters students' ability to conduct independent research by providing them with opportunities to participate in advanced and unique research projects that involve fundamental research ethics and the most advanced research techniques.
 - 3-2. Advanced Medicine for Clinicians Course fosters students' ability to play a leading role in medical settings by educating them on medical-related ethical and legal issues with a focus on clinical research. Additionally, it supports students in their training to qualify as specialized physicians by teaching the medical techniques that are necessary to serve as experts.
 - 3-3. *The Interdisciplinary Medical Science and Innovation Course* fosters students' ability to play an important role in industry-academia collaboration by providing not only medical but also interdisciplinary knowledge, including engineering and physics, as well as practical research skills.
- 4. The NCD Epidemiology Leader course covers epidemiology, clinical epidemiology, and public health, and fosters leaders in the world of industry-academia-government to play an active role in reducing the incidence of NCD.

Diploma Policy (Policy for Granting an Academic Degree)

To complete a doctoral program, students shall meet the following requirements:

- 1. Acquire sufficient expertise and research skills as a medical researcher.
- 2. Acquire sufficient knowledge and ethical awareness in the fields of medical ethics, bioethics, and research ethics.
- 3. Acquire the ability to conduct independent research.

Admission Policy, etc.

- 4. In addition to the above, students shall acquire the following abilities and knowledge for each of the Courses listed below:
 - 4-1. For *the Advanced Medical Science Course*, highly advanced knowledge and the ability to exert leadership in government, industry, and academic settings, including in international contexts.
 - 4-2. For *the Advanced Medicine for Clinicians Course*, knowledge and medical skills required to serve as a specialist, and the ability to exert leadership in medical fields.
 - 4-3. For *the Interdisciplinary Medical Science and Innovation Course*, interdisciplinary knowledge and research skills to integrate medical fields with other areas.
 - 4-4. For *the NCD Epidemic Leader Course*, capability in researching about epidemiology and clinical epidemiology and being leaders in the world of industry-academia-government who play an active role in reducing the incidence of NCD.

Student Application Guidelines

Number of Students to Be Admitted

30 students in Medical Science (including working students)

- -Advanced Medical Science Course
- -Advanced Medicine for Clinicians Course (* Including the Oncology Specialist Training Course)
- -Interdisciplinary Medical Science and Innovation Course
- NCD Epidemiology Leader's Course
- *1 For the "Project for Reducing the Burden of Non-Communicable Disease (NCD) in the Asian Pacific Region," applications for admission in Spring (April) in 2019, please refer to the application guidelines.

 (Note) For applicants who are willing to enroll while maintaining their job, "Special Exception of Education Method" according to Article 14 of Graduate Schools Establishment Standards shall apply, and we may provide education through appropriate means, which may include conducting classes or research guidance in the evening or other defined hours and periods.

Eligibility for Applicants

- 1. Those who have graduated or are expected to graduate from a school of medicine or dentistry of a university, or a six-year program of pharmacy or veterinary medicine by March 2020.
- 2. Those who have completed or are expected to complete 18 years of school education (must include medicine, dentistry, pharmacy, or veterinary medicine in the curriculum) by March 2020.
- 3. Those who have completed or are expected to complete 18 years of school education in a foreign country (must include medicine, dentistry, pharmacy, or veterinary medicine in the curriculum), by taking courses in correspondence education while in Japan provided by a school in a foreign country by March 2020.
- 4. Those who have completed a curriculum (an applicant must complete 18 years of school education in a foreign country (must include medicine, dentistry, pharmacy or veterinary medicine in the curriculum)) in an educational institution in Japan that is deemed to have courses offered by an overseas college according to the educational system of that country and have also been designated by the Ministry of Education, Culture, Sports, Science and Technology.
- 5. Those who have academic ability equivalent or superior to those who have completed a master's program or have earned a master's degree, and have also been designated by the Minister of Education, Culture, Sports, Science and Technology according to Notification No. 39 dated April 8, 1955, from the Ministry of Education and Notification No. 118 dated September 1, 1989, from the Ministry of Education, including those who are recognized to have an academic ability equivalent or superior to those who have graduated from a school of medicine, dentistry, or veterinary medicine.
- 6. Those who stayed in a six-year college for four years or more without graduating from it (a curriculum must include medicine, dentistry, pharmacy, or veterinary medicine) and are recognized by our school that they have earned a designated number of credits with excellent grades.
- 7. Those who have completed 16 years of school education in a foreign country (a curriculum must include medicine, dentistry, pharmacy, or veterinary medicine); those who have completed 16 years of school education in a foreign country (must include medicine, dentistry, pharmacy, or veterinary

medicine in the curriculum), by taking courses in correspondence education provided by a school in a foreign country; or those who have completed a curriculum (an applicant must complete 16 years of school education in a foreign country (must include medicine, dentistry, pharmacy, or veterinary medicine in the curriculum)) in an educational institution in Japan that is deemed to have courses offered by an overseas college according to the educational system of that country and have also been designated by the Minister of Education, Culture, Sports, Science and Technology, while being recognized by our school to have earned a designated number of credits with excellent grades.

- 8. Those who are recognized to have academic ability equivalent or superior to those who have graduated from a college (a curriculum must include medicine, dentistry, pharmacy, or veterinary medicine) through individual screening of requirements for admission and who will be 24 years old before or on March 31, 2020.
- (Note) 1. Applicants for working students must apply to one of the above criteria, already work at the point of application, and obtain approval from their supervisor for enrollment while maintaining their job.
 - 2. If you apply, following any of the above criteria 5-8, please refer to "Screening of Eligibility for Application" on page 10.

Application Procedure

1. Period of Application:

Friday, November 1 to Thursday November 7, 2019, as indicated by the postmark on the envelope

2. Address to Submit Application Documents and Inquiry:

Contact for Entrance Examination, Admissions Office, Shiga University of Medical Science Seta Tukinowa-cho, Otsu City, Shiga 520-2192, Japan

Tel: 077-548-2071 (direct)

3. Application Documents (* (asterisk) means that our school's format is provided)

	Required Document	Note
1	Application for Admission *	
2	Academic Transcript	Prepared and sealed by the President (Dean) of the school attended. Not required for those who have graduated/will graduate from our university. If you have completed/will complete a master's program, please <u>also submit</u> an academic transcript prepared and sealed by the President (Dean) of the graduate school attended.
3	Certificate of Graduation or Certificate of Expected Graduation	Prepared by the President (Dean) of the school attended. Not required for those who have graduated/will graduate from our university. If you have completed/will complete a master's program, please submit only a certificate of completion (or a certificate of expected completion) prepared by the President of the graduate school attended.
4	Payment verification form (included at the end of this booklet) *	After paying the 30,000 yen entrance examination fee using the deposit request form (designated by the university and included at the end of this booklet) between Friday, October 18 and Thursday, November 7, 2019, at a bank, attach the sealed "Certificate of Payment" in its designated spot.
5	Examination Card/Photo Card *	Attach your photo (upper front body, no hats, taken within the past three months, $4 \text{ cm high} \times 3 \text{ cm wide}$) on the designated field.
6	Envelop for sending an Examination Card *	Fill in your address and attach postage stamps equivalent to 374 yen.
7	Address Card *	Fill in the address where you would like to receive a letter of acceptance. Please do not remove the mount.
8	Letter of Permission for Examination from a Supervisor	Submit only if you are currently enrolled in another graduate school (unless expected to graduate by March 2020) or work in a government, medical institution, company, etc. (It is not required if you currently attend our university.) (Refer to the attached format example)
9	Personal Statement *	Form A In English
10	Certification of English Proficiency *	Form B In English
11	Recommendation letter *	Form C

(Note) 1. Form A to Form C, Please download from the webpages below: https://www.shiga-med.ac.jp/admission/graduate/requirements

- 2. Any change in the description will not be accepted after submitting your application. Regardless of reasons, application documents will not be returned once they are submitted.
- 3. The documents submitted for eligibility screening also can be used for this application procedure. You do not need to submit the same documents twice.
- 4. If false information is found in the application documents, admission may be canceled even after enrollment.

4. Application Methods

(1) Postal mail:

Prepare application documents and send them in a designated envelop enclosed with this guideline by "registered express mail."

(2) Submit in person:

Bring application documents to "2. Address to Submit Application Documents and Inquiry" on page 5. They will be accepted between 9:00 am and 5:00 pm. (except Saturdays, Sundays, and National Holidays)

5. Consultation with our Faculty before the Submission of Application (Mandatory)

To determine a course you would like to apply for, please do not fail to consult a faculty member from whom you wish to receive guidance from (refer to pages 22-31) before the submission of your application (or before Screening of Eligibility for Application if you take it).

In that case, call our switchboard (tel: 077-548-2111) or contact faculty members directly.

6. Consideration

- (1) An Examination Card will be sent to an applicant by about Wednesday, November 20. If you do not receive it by Thursday, November 21, promptly contact "2. Address to Submit Application Documents and Inquiry" listed on page 5.
- (2) If you have any considerations regarding taking an examination or attending our school, for example, for a handicap, please inform "2. Address to Submit Application Documents and Inquiry" listed on page 5 prior to your application.
- (3) Refund procedure for those who are eligible to receive an examination fee refund:

 If you correspond with one of the following conditions, your examination fee can be refunded. If not, the fee will not be refunded for whatever reason. If you apply for a refund, send it to "2.

 Address to Submit Application Documents and Inquiry" listed on page 5 by Monday, December 9, 2019.
 - (i) Those who do not submit an application after paying the examination fee (application documents were neither submitted nor accepted)
 - (ii) Those who paid the examination fee twice by mistake

Selection Method, etc.

1. Selection Method

The written examination, interview, and application documents will be evaluated. Working applicants are not specially selected separately from other applicants. Such applicants are selected through the same application process.

2. Exam and interview schedule:

		Examinati	Examination type				
Date	Hours	-Advanced Medical Science Course -Advanced Medicine for Clinicians Course -Interdisciplinary Medical Science and Innovation Course	-NCD Epidemiology Leader's Course				
	10:00 – 11:30	English competence exam					
Tuesday, December 3 12:30 – 13:30 – General medicine exam 14:00 – 14:00		-General medicine and life science exam	-Essay				
		Interview (in	ndividual)				

- (Note) 1. You can use black pencils (including a mechanical pencil), pencil sharpener (not electronic), eraser, glasses, and watch (with clock function only) only during the examination.
 - 2. During the "English competence exam," it is permitted to bring in paper dictionaries (electronic dictionary are not allowed.)
 - 3. Please make sure to refer to the attachment for the scope of the examination for "General medicine and life science."
 - 4. With the exception of the NCD Epidemiology Leader's Course, applicants who have eligibility No.6 have to take the essay exam, rather than the General medicine and life science exam.
 - 5. During the interview, your quality and adequacy for becoming an educator or a researcher will be assessed according to a scale, and the results will be considered in overall evaluations.
 - 6. Interviews in English are held on an individual basis to determine if the applicant is suitable for our program in terms of qualifications and scholastic aptitude.

3. Location

Shiga University of Medical Science (Please refer to the "Campus Map" on page 12.) The details will be enclosed upon the shipment of an Examination Card.

Result Announcement

10:00 am, Thursday, December 12, 2019 (as scheduled)

Successful applicants' numbers will be announced on the entrance examination posting area (refer to the "Campus Map" on page 12) and our homepage (https://www.shiga-med.ac.jp/), while "a letter of acceptance" will be sent to successful applicants.

We do not answer any inquiries by phone.

Enrollment Registration

1. In person:

From 9:00 am to 5:00 pm on Thursday, March 5, 2020

If you are unable to come for the registration on the date designated above for any reason, please call the phone number given in item 2. below during the hours specified above and register between 9:00 am and 5:00 pm on Friday, March 6.

2. By postal mail:

Due by 5:00 pm, Friday, March 6, 2020

If you send documents via postal mail, please call the phone number given in item 2. no later than 5:00 pm, Thursday, March 5.

3. Place of registration (postal address):

Contact for Entrance Examination, Admissions Office, Shiga University of Medical Science Seta Tukinowa-cho, Otsu City, Shiga 520-2192, Japan Tel: 077-548-2071 (direct)

4. Payment:

- (1) Admission fee 282,000 yen
- (2) Tuition fee 267,900 yen (for half a year) [535,800 yen (for a year)] in the plan
 - (i) Successful applicants will be informed of the details individually.
 - (ii) The tuition fees for the semester must be paid using the payment slip provided by SUMS before the end of April, 2020.
 - (iii) The tuition fee can be paid annually.
 - (iv) When the tuition fee is revised, the new fee shall be applied starting on the day when the revision takes effect.

5. Exemption of Payment:

Exemption and deferred payment of admission fee and tuition may be applicable, and procedures for these will be announced separately to successful applicants.

6. Documents to Be Submitted:

Documents and other information required for the registration will be announced with your letter of acceptance.

7. Considerations:

- (1) An Examination Card will be necessary for the registration, so please be careful not to lose it.
- (2) If you do not complete the registration by the above date, it will be considered that you have declined enrollment.

Screening of Eligibility for Application

If you apply based on any of the criteria 5-8 listed in Eligibility for Applicants, please be certified for the eligibility for applications through the following procedures:

1. Documents for Application:

- (1) If you apply based on criterion 5, submit from (i) to (iv) below.
- (2) If you apply based on criterion 6 or 7, submit from (i) to (vi) below.
- (3) If you apply based on criterion 8, submit from (i) to (iv) and (vii) below.
 - (i) Request for Screening of Eligibility for Application (format designated by our school)
 - (ii) Future research theme and research plan (about 1,200 words on an A4-size sheet)
 - (iii) Academic Transcript (Prepared and sealed by the President (Dean) of the school attended. If you have completed/will complete a master's program, please also submit an academic transcript prepared and sealed by the President (Dean) of the graduate school attended.)
 - (iv) Envelope for sending a screening result: Fill in your name and address and attach postage stamps equivalent to 374 yen on a "Nagagata No. 3" size envelope $(120 \times 235 \text{ mm})$
 - (v) Letter of recommendation (Prepared by the President [Dean] of the school attended.)
 - (vi) Curriculum (copy) and syllabus (copy) of the school currently attended
 - (vii) A letter of recommendation (Prepared by the supervisor of a research/medical institution, etc.)

2. Period of Application:

Tuesday, October 8 to not later than 5:00 pm, Tuesday, October 15, 2019

3. Place to Submit the Application Documents:

The same as "2. Address to Submit Application Documents and Inquiry" on page 5. If you send it by postal mail, send via "simplified registered mail" and write "Enclosed with the request for Screening of Eligibility for Application for Doctoral Program in the Graduate School" in red ink on the front side of the envelope. If you submit it in person, it will be accepted between 9:00 am and 5:00 pm.

4. Eligibility Screening:

Eligibility screening is conducted based on documents you will submit. However, an interview may be required, and in that case, the applicant will be notified.

5. Screening Results:

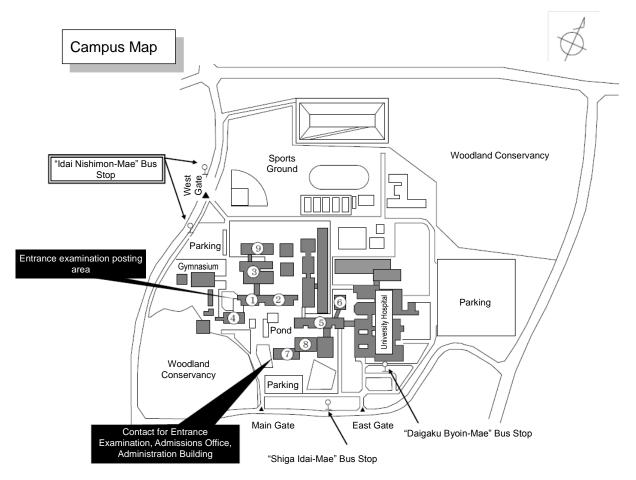
Screening results will be sent to the applicant by about **Friday, October 25, 2019**. If you are eligible, please follow the application procedure listed in this guideline (refer to page 5). Any

"Academic transcripts" would only need to be submitted with your application.

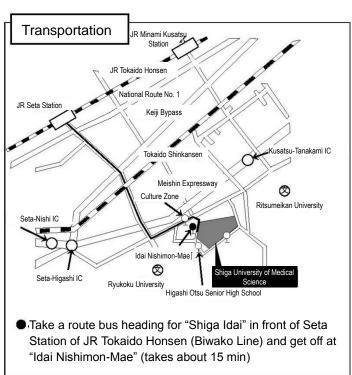
Handling of Private Information

Please note in advance that private information that our school obtains through the admissions process is handled per conditions specified below.

- Private information is handled according to "Act on the Protection of Personal Information Held by Independent Administrative Agencies, etc." and "Rules Regarding Measures for Appropriate Management of Private Information Held by the National University Corporation, Shiga University of Medical Science (as translated)."
- 2. Name, address, and other private information submitted in application documents, etc, are used for (1) applicant selection (application processing and selection), (2) notification of successful applicants, and (3) registration for enrollment.
- 3. Examination records used in applicant selection are used for developing materials to consider our applicant selection processes in the future.
- 4. Private information of enrolling students provided in application documents, etc. is used for (1) teaching (student registration, study guidance, etc.), (2) support for students (health management, employment support, application for exemption of tuition or scholarship, etc.), and (3) administration regarding tuition payment.



- (1) General Education and Research Building
- (2) Basic Medicine Education and Research Building
- (3) Basic Medicine Laboratories and Lecture Halls
- (4) Student Center
- (5) Clinical Medicine Education and Research Building
- (6) Clinical Lecture Halls
- (7) Administration Building and Health Management Center
- (8) Library and Multimedia Center
- (9) School of Nursing Building



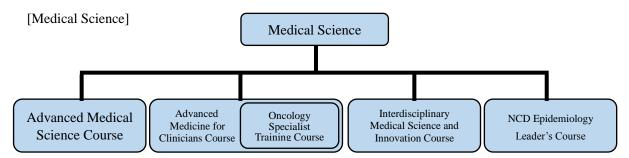
Enrollment

Purpose

The purpose of this Graduate School of Medicine (Doctoral Program) is to grow excellent researchers who have advanced research ability required to be independently engaged in creative research activities, high academic expertise that serves as a foundation for the former ability, and a sense of humanity; and our mission is to dedicate ourselves to the advancement of medical science and improvements in social welfare.

Structure

- Four courses are available under one major.
- The "Oncology Specialist Training Course" has been established within Advanced Medicine for Clinicians Course.



Four courses are offered to grow (1) medical researchers and advanced clinicians who can perform unique and leading-edge research based on high academic expertise and broad knowledge in general medicine; (2) people with interdisciplinary knowledge and research abilities, for example, on medicine and engineering or medicine and biotechnology; and (3) physicians and medical researchers with high expertise, a sense of humanity, and high ethical standards.

[Advanced Medical Science Course]

- : Students engage in medical research from basic medicine to clinical medicine and develop a doctoral dissertation to obtain the degree.
 - (1) Development of excellent researchers who have the advanced research abilities needed to be independently engaged in creative research activities, high expertise that serves as a foundation for the former abilities, high ethical standards, and a sense of humanity.
 - (2) Development of highly motivated people who have an enthusiastic and inquisitive mind with creativity and who try to solve a variety of medical issues ranging from basic medicine to clinical medicine.
 - (3) Development of physicians/medical researchers who have the latest knowledge and research abilities sufficient to play an active role in the international arena.

[Advanced Medicine for Clinicians Course]

: Students engage mainly in clinical research while working to be qualified as a specialist and develop a doctoral dissertation to obtain their degree.

- (1) Development of advanced clinicians who have excellent research abilities, advanced clinical skills, high ethical standards, and a sense of humanity.
- (2) Development of medical research to develop new diagnostic and therapeutic methods with the aim of adopting research outcomes in clinical medicine from clinical sites.
- (3) Study on medical ethics and legal theories with a focus on clinical research and the development of people who can be successful leaders in clinical sites.

[Interdisciplinary Medical Science and Innovation Course]

- : Students study about the creation of a new academic discipline and medical innovation through the integration of medicine and other fields of study and develop a doctoral dissertation to obtain their degree. Classes are considered for those who have graduated from a department other than a medical school.
 - (1) Development of researchers who have interdisciplinary knowledge and high research skills that transcend conventional academic disciplines, such as medicine, engineering, and biotechnology, combined with high ethical standards and a sense of humanity as clinicians.
 - (2) Development of people who lead innovations in medical science and practice with interdisciplinary knowledge and high research ability.
 - (3) Development of researchers who have not only broad knowledge on basic and clinical medicines but also interdisciplinary perspectives and research abilities to become successful in research institutions of college, private companies, and other organizations.

[NCD Epidemiology Leader's Course]

- : Students research about NCD(Non-Communicable Disease) and develop a doctoral dissertation to obtain the degree.
 - (1) Well-balanced NCD leaders who possess medical knowledge concerning NCD, expertise in epidemiological methodology and biostatistics, as well as the ability to formulate novel solutions for improving public health in Asia.
 - (2) Global leaders who are internationally minded, proficient in English, and capable of engaging in logical discussion.
 - (3) Academic leaders with first-rate research skills based on extensive experience in large-scale epidemiologic research studies and international collaborative research.
 - (4) Dynamic leaders capable of playing an active role at the front line of health-related industries and government agencies focused on public health issues.

List of Classes and Number of Credits

Refer to Appendix 1.

For Oncology Specialist Training Course and "Project for Reducing the Burden of Non-Communicable Disease (NCD) in the Asian Pacific Region," please refer to "Student Application for Oncology Specialist Training Course" and "Student Application for Project for Reducing the Burden of Non-Communicable Disease (NCD) in the Asian Pacific Region," respectively.

Major Study Themes of Faculty

Refer to Appendix 2.

Study Guide

[Advanced Medical Science Course, Advanced Medicine for Clinicians Course, Interdisciplinary Medical Science and Innovation Course]

- A student must earn at least 30 credits in total, including 10 credits from compulsory subjects and 4
 credits from elective compulsory subjects among the common subjects; 4 credits from compulsory and
 elective compulsory subjects among the course subjects; and 12 or more credits from elective subjects,
 over the first, second, and third years.
- 2. In the third and fourth years, a student should dedicate himself/herself in voluntary research activities, while receiving research guidance suitable for his/her research theme from his/her academic advisor, to nurture the advanced research abilities needed to be independently engaged in creative research activities and expertise that serves as a foundation for the former abilities. In the Oncology Specialist Training Course, advanced research abilities and specialized clinical skills are fostered. In the Project for Reducing the Burden of Non-Communicable Disease (NCD) in the Asian Pacific Region, need something quality to become a global leader who can work actively as the bridge among the industry, government, and academia.
- 3. For the Oncology Specialist Training Course and the "Project for Reducing the Burden of Non-Communicable Disease (NCD) in the Asian Pacific Region," please refer to the "Student Application for Oncology Specialist Training Course" and the "Student Application for Project for Reducing the Burden of Non-Communicable Disease (NCD) in the Asian Pacific Region," respectively.

[NCD Epidemiology Leader's Course]

- During the four years of the program, students are required to earn 18 credits in the required subjects
 and two credits in the semi-obligatory subjects in a core area; two credits in the semi-obligatory subjects
 in a supplemental area; and six credits in the required subjects and two credits in a semi-obligatory of
 practicum
- 2. Starting in the second year, students will engage in their own research under the guidance of an academic advisor. They will participate in a training program at another institution in order to gain practical knowledge in association with their research subject. Through these experiences, students will acquire advanced research skills and become capable of conducting research independently and creatively.

Special Exception of Education Methods

In our Graduate School of Medicine (Doctoral Program), the "Special Exception of Education Method" has been adopted according to Article 14 of Graduate Schools Establishment Standards. We provide classes and research guidance not only during the daytime, but also in the evening and other special hours or periods so that workers can complete a program and receive education and research guidance while maintaining their job. (It does not apply to the Project for Reducing the Burden of Non-Communicable Disease (NCD) in the Asian Pacific Region.)

Grant of Academic Degree

- 1. The standard term of study is four years.
- 2. A doctoral degree (medicine) is granted.
- 3. The degree is granted to those who have stayed in this graduate school for four years or more, earned 30 credits or more in accordance with the above Study Guide, and passed a dissertation review and a final examination after receiving the necessary research guidance. However, those who have stayed in this graduate school for three years or more, achieved extraordinary research results, and fulfilled certain requirements may be granted a degree even if they stayed in the school for less than four years.

Appendix 1

Advanced Medical Science Course, Advanced Medicine for Clinicians Course, Interdisciplinary Medical Science and Innovation Course

List of Classes and Number of Credits

Subject classification			Years	and nun	nber of	credits	N. I. C	
		Class title		Second year	Third year	Total	Number of credits required for the completion	Note
		General Medical Theories	6	6		6	30 credits or	
	F	Technical Seminar	2	2		2	more	
	Foundational education	Overview of Medicine and Bioethics	1	1		1		Compulsory
		Overview of Epidemiology and Medical Statistics	1	1		1		
jects		Seminar to Integrate Basic and Surgical Medicines		2		2		
Common subjects		Seminar to Integrate Basic and Internal Medicines		2		2		
Comm	Fusion Seminars for Basic and	Seminar to Integrate Basic and Pediatric Medicines		2		2		Elective
	Clinical Medicines	Seminar to Integrate Basic and Geriatric Medicines		2		2		compulsory
		Seminar to Integrate Basic Medicine and Study of Lifestyle-related Disease		2		2		
		Seminar to Integrate Basic Medicine and Oncology		2		2		
	Advanced	Pioneer Seminar	2			2		
	Medical Science Course	Advanced Medical Research Skills	2			2		Compulsory
	Advanced	General Clinical Medicine Research	2			2		
23	Medicine for Clinicians	Epidemiology and Medical Statistics	1			1		Compulsory
Course subjects	Course	General Laws for Medical Ethics	1			1		
ns a		General Basic Medicine	1			1		
nrse		General Clinical Medicine	1			1		
ပိ	Interdisciplinary	Biomedicine	1			1		T21 *
	Medical Science and Innovation	Genome Science	1			1		Elective compulsory
	Course	Bioinformatics	1			1		Compaisory
		Functional Analysis of Ion Channels	1			1		
		Overview of Medical Innovations	1			1		

		Years	and nun	nber of	credits	N. 1. C		
Subj	ect classification	Class title	First year	Second year	Third year	Total	Number of credits required for the completion	Note
		Medical Imaging Practicum		2	2	4		
		Nuclear Magnetic Resonance Practicum		2	2	4		
		Cellular Physiology Practicum		2	2	4		
		Molecular Cell Biology Practicum		2	2	4		
		Genetic Information Practicum		2	2	4		
		Molecular Neurobiology Practicum		2	2	4		
		Neuroscience Practicum		2	2	4		
		Advanced Legal Medicine Practicum		2	2	4		
		Neuropathology Practicum		2	2	4		
		Molecular Psychiatry Practicum		2	2	4		
		Sleep Psychiatry Practicum		2	2	4		
		Visual Pathophysiology Practicum		2	2	4		
		Immunological Control Practicum		2	2	4		
		Endocrine Control Practicum		2	2	4		
		Reproductive Physiology Practicum		2	2	4		
		Perinatal Pathology Practicum		2	2	4		
		Development Engineering and Control Practicum		2	2	4		
cts		Stem Cell Biology Practicum		2	2	4		
ıbje	Advanced	Oncology Medicine Practicum		2	2	4		
Elective subjects	Medical Science	Pathology Practicum		2	2	4		Elective
ctiv	Course	Laboratory Animal Science Practicum		2	2	4		
Ele		Brain Function Control Practicum		2	2	4		
		Cardiovascular Control Practicum		2	2	4		
		Primary Care Medicine Practicum		2	2	4		
		Pneumology Practicum		2	2	4		
		Oral and Maxillofacial Function Control Practicum		2	2	4		
		Surgical Management of Head and Neck Practicum		2	2	4		
		Gastrointestinal Control Practicum		2	2	4		
		Dermatology Practicum		2	2	4		
		Pain Therapy Practicum		2	2	4		
		Renal/Urological Control Practicum		2	2	4		
		Molecular Pharmacology Practicum		2	2	4		
		Pharmaceutics Practicum		2	2	4		
		Epidemiological Research Practicum		2	2	4		
		Gender Study Practicum		2	2	4		
		Nutritional Therapy Practicum		2	2	4		
		Practice for Stem Cell Biology and Regenerative Medicine		2	2	4		
		Neuropharmacology		2	2	4		

			Years a	and nun	nber of	credits	N	
Sub	ject classification	Class title		Second year	Third year	Total	Number of credits required for the completion	Note
		Clinical Legal Medicine Practicum		2	2	4		
		Cardiovascular/Respiratory Medicine Practicum		2	2	4		
		Gastroenterology/Hematology Practicum		2	2	4		
		Endocrinology/Metabolism, Nephrology, and Neurology Practicum		2	2	4		
		Neurology		2	2	4		
		Pediatrics Practicum		2	2	4		
		Psychiatry Practicum		2	2	4		
		Dermatology Practicum		2	2	4		
		Gastroenterology/Mammary Gland/General Surgery Practicum		2	2	4		
		Cardiovascular/Respiratory Surgery Practicum		2	2	4		
sts		Orthopedics Practicum		2	2	4		
Elective subjects	Advanced	Neurological Surgery Practicum		2	2	4		
e su	Medicine for	Otolaryngology Practicum		2	2	4		Elective
ctiv	Clinicians Course	Obstetrics/Gynecology Practicum		2	2	4		
Ele		Urology Practicum		2	2	4		
		Ophthalmology Practicum		2	2	4		
		Anesthesiology Practicum		2	2	4		
		Radiology Practicum		2	2	4		
		Family Medicine Practicum		2	2	4		
		Dentistry and Oral Surgery Practicum		2	2	4		
		Clinical Oncology Practicum		2	2	4		
		Clinical Laboratory Medicine Practicum		2	2	4		
		Emergency and Intensive Care Medicine Practicum		2	2	4		
		Diagnostic Pathology Practicum		2	2	4		
		Clinical Pharmacy Practicum		2	2	4		
		Advanced Laboratory Examination Technology Practicum		2	2	4		

			Years	and nun	nber of	credits	N	
Subject classification		Class title		Second year	Third year	Total	Number of credits required for the completion	Note
		Biological Image Engineering Practicum		2	2	4		
		Bioinformatics Engineering Practicum		2	2	4		
		Industrial Medicine Practicum		2	2	4		
		Anatomical Physiology Practicum		2	2	4		
		Regenerative Medicine Practicum		2	2	4		
		Reproductive Function Control Practicum		2	2	4		
ects		Genetic Engineering Practicum		2	2	4		
subjects	Interdisciplinary Medical Science	Interdisciplinary Pain Therapy Practicum		2	2	4		
	and Innovation	System Physiology Practicum		2	2	4		Elective
Elective	Course	Tissue Engineering Practicum		2	2	4		
Ĕ		Biomaterial Study Practicum		2	2	4		
		Medical Optical Engineering Practicum		2	2	4		
		Robotics Practicum		2	2	4		
		Artificial Organ Technology Practicum		2	2	4		
		Neuroscience Research Practicum		2	2	4		
		Neuropharmacological research		2	2	4		

NCD Epidemiology Leader's Course List of Classes and Number of Credits

Area	Course grouping	Subject	Grade		Credits		Elective/Required /semiobligatory	
Alea	Course grouping	Subject	Grade	Lecture	Exersice	Practice	subjects	
		Fundamentals of Public Health	1	2				
	Public Health	Health Administration and Public Health Law	2	2			Required	
		Fundamentals of Epidemiologic Methods	1	2				
g	Fundamentals of Epidemiology and Medical Statistics	Fundamentals of Clinical Trials	1	2			Required	
Core Area		Fundamentals of Medical Statistics	1	2				
	Advanced Topic	Epidemiology of NCDs	1	4			Required	
	of Epidemiology	Social Epidemiology	2	2			Elective	
	International	Workshop for Discovering Asian Culture and Ethics	1		2		Paguirad	
	Communication	Presentation and debates	2		2		Required	
Area	Clinical Medicine	Clinical medicine of NCDs	1	2			Semiobligatory subjects	
Supple mental Area	Fundamentals of Translational	Medical innovation from bench to community	2	1			Semiobligatory	
Suppl	Science	Industrial Health	1		1		subjects	
		Thesis preparation	2			4	Required	
		Global research training	2			2		
	Practicum	Research and Development in Healthrelated Industries	2			2	Elective	
		Fieldwork in an Asia-Pacific region	3			2		
		Presentaion at academic conferences	3			4	Required	

Major Study Themes of Faculty

(As of July 1, 2019)

Department / Centre	Division / Unit	Title	Name	Major Study Themes
		Professor	Yutaka Mera	Study on nanomaterials, nanostructures and surfaces Development of nano-spectroscopy Medical application of nanotechnology
	Division of Physics	Associate Professor	Nobuyasu Naruse	Research for optical properties of nano-,bio-materials Research for material science using diffraction, microscopy, and spectroscopy Physics research contributing to environmental science, agriculture, disaster prevention, and medical science Research for science education
Department of Fundamental Biosciences	Division of Chemistry	Professor	Yoshio Furusho	Development of medical materials based on supramolecular chemistry Construction of soft materials utilizing formation of organic salt bridges driven by hydrogen bonding Construction of molecular assembly through hierarchical organization of biomolecules
	Division of Biology	Professor	Takako Hirata	Molecular basis of immune cell trafficking Control of lymphocyte migration to the skin and mucosa Immune regulation by cytoskeleton-associated proteins
	Division of Mathematics	Associate Professor	Motoko Kawakita	Algebraic curves with many rational points
	Division of Philosophy	Professor	Yoshihito Muroji	Buddha's teachings and his life Philosophy of mahāyāna buddhism Bioethics and medical ethics Asian culture and religions
Department of Culture and Medicine	Division of Psychology	Associate Professor	Takatsugu Kojima	Spatial cognition and language understanding Affective information processing Non-verbal cognition
	Division of Cultural Anthropology	Professor	Tsutomu Kaneshige	Anthropological studies on ethnic minorities of P.R.China Anthropological studies on Fengshui Anthropological studies on merit and merit-making
	Division of Anatomy and Cell Biology	Professor	Jun Udagawa	Analysis of the function of the brain phospholipid to the behavior Elucidation of gene functions related to prenatal stress (DOHaD) Study on the relationship between hand structure and grasping function
Department of Anatomy	Division of	Professor	Yu Katsuyama	Analysis of brain morphogenesis Analysis of mechanisms of maintenance and differentiation of the stem cells Analysis of model animals of psychiatric diseases.
	Neuroanatomy	Associate Professor	Hayato Kaneda	Stem cell aging and tissue homeostasis Search for biomarkers of age-related diseases Brain morphogenesis
	Division of Integrative Physiology	Professor	Seiji Hitoshi	1. Analysis of the generation,maintenance,and differentiation of neural stem cells 2. Development of regenerative therapy strategy for the damaged central nervous system 3. Understanding the pathogenesis of psychiatry diseases
Department of	,	Associate Professor	Natsu Koyama	Behavioral analysis of transgenic animals Analysis of emotional behavior on the stressed mice Assesments of extinction learning for the fear memory
Physiology	Division of Cell Physiology	Professor	Hiroshi Matsuura	Functional analysis of cardiac ion channels Analysis of ionic mechanisms underlying cardiac automaticity Analysis of molecular mechanisms of arrhythmogenesis Analysis of molecular mechanisms of ischemia/reperfusion injury in the heart
	1 Hysiology	Associate Professor	Mariko Omatsu	Characterization of stem or progenitor cells originated from fetal stages Mechanisms of the regulation of intracellular Ca2+

Department / Centre	Division / Unit	Title	Name	Major Study Themes
	Division of Molecular Physiological Chemistry	Professor	Yasutoshi Agata	Epigenetic regulation of gene expression and cancer development Regulation of gene expression and cancer development by chromosome dynamics Regeneration of cancer specific T cells from iPS cells
	Thysiological Chomistry	Associate Professor	Koji Terada	1. Molecular mechanism of antigen receptor gene rearrangement in lymphocytes 2. Gene-reglation for lymphocyte development
Department of	Division of Molecular	Professor	Hisakazu Ogita	Signal transduction reseach and genetic analysis in the field of cancer biology and cardiovascular diseases Molecular mechanism of cell adhesion
Biochemistry and Molecular Biology	Medical Biochemistry	Associate Professor	Akira Sato	Signal transduction and cell-cell communication in cancer and inflammatory diseases. Adult diseases triggered by aberrant regulation of Wnt signaling.
	D	Professor	Hideto Kojima	Regenerative medicine Stem cell based organogenesis Gene therapy
	Division of Stem Cell Biology and Regenerative Medicine	Associate Professor	Tomoya Terashima	Engineering the novel molecular therapies with cell and tissue specific targeting Application to the regenerative therapies with reprograming of bone marrow-derived cells Analysis of the relation between bone marrow-derived cells and neurological diseases
	Division of Molecular Diagnostic Pathology	Associate Professor	Kenichi Mukaisho	Gastric and esophageal carcinogenesis using various animal models Analyses of extra-esophageal symptoms of GERD using reflux animal models Influence of bile acids on carcinogenesis and cancer progression Morphology of cancer cells using a novel 3D cell culture system
Department of Pathology	Division of Pathology and Disease Regulation	Associate Professor	Yasushi Itoh	Development of vaccines and therapeutic agents against influenza virus Research on genetic diseases and aging using a non-human primate model Analysis of immune responses using cynomolgus macaques
	Division of Microbiology and Infectious Diseases	Professor	Bin Gotoh	Pathogenesis of parainfluenza viruses Basic study on human metapneumovirus infection Viral immune evasion strategies
		Professor	Eiichiro Nishi	Molecular mechanism and pathophysiological role of ectodomain shedding Regulatory role of transcriptional coregulator in metabolism Role of metallopeptidases in cardiovascular disease, cancer and inflammatory diseases
Department of Pharmacology	_	Associate Professor	Mikiko Ohno	Molecular mechanism and pathophysiological roles of heart rate control by the multifunctional protease. Usefulness of the novel biomarker for the early detection of ACS Regulatory role of protease in megakaryocyte maturation and platelet production Role of metalloprotease in Alzheimer's disease
	Division of Public Health	Professor	Katsuyuki Miura	Epidemiologic research of cardiovascular diseases Preventive medicine of cardiovascular diseases Nutritional epidemiology
Department of Social	Division of Fuone ricalul	Associate Professor	Aya Kadota	Epidemiology on DM, CVD and NCD Preventive medicine on DM, CVD and NCD Epidemiologic study of sbuclinical atherosclerosis and dementia
Medicine Medicine	Division of Medical Statistics	Associate Professor	Sachiko Tanaka	Prediction of the future incidence and death Statistical methods for epidemiologic researches Pharmacoepidemiology
	Division of Legal Medicine	Professor	Masahito Hitosugi	Amalysis of traffic injuries Pathophysiological analysis for sudden death cases due to thrombosis Preventive medicine for deaths of external causes

Department / Centre	Division / Unit	Title	Name	Major Study Themes
	Division of	Professor	Yoshihisa Nakagawa	Coronary reconstruction in ischemic heart disease Primary and secondary prevention for atherosclerosis Optimal antithrombotic therapy
	Cardiovascular Medicine	Associate Professor	Takashi Yamamoto	The research of catheter-based intervention for coronary artery disease, peripheral artery disease and structure heart disease The research of nutritional science in patients with heart failure
	Division of Respiratory	Professor	Yasutaka Nakano	Structure and function relationship of the lung Structure and function relationship of respiratory diseases
	Medicine	Associate Professor	Taishi Nagao	A study of how to transfer an easy-to-understand the difficult content. A study of how to increase the motivation.
		Professor	Akira Andoh	Mucosal immunology Gut microbiota Cytokine network
	Division of Gastroenterology and	Associate Professor	Katsuyuki Kito	Research about megakaryocytosis Research for the treatment of hematological malignancies Research on bone marrow transplantation
	Hematology	Associate Professor	Osamu Inatomi	Pancreatic fibrosis in pancreatic cancer and chronic pancreatitis New development of endoscopic device in ERCP
Department of Internal Medicine		Associate Professor	Masahiro Kawahara	Research for the maintenance of hematopoietic stem cells. Research for the leukemia genesis and the development of novel drugs.
	Division of Diabetology, Endocrinology and Nephrology	Professor	Hiroshi Maegawa	Nutrition and metabolic disease Mechanism of insulin resistance Diabetogenic genes
		Associate Professor	Shinichi Araki	Mechanism of development of diabetic nephropathy Risk factors on development of diabetic vascular complications Nutritional research on renal pathophysiology
		Associate Professor	Satoshi Ugi	Clarification of the mechanisms and pathophysiology of adipokines Clarification of the molucular regulation of metabolism by nutrients Clarification of the mechanisms of improvement in glucose metabolism by bariatric surgery
		Professor	Makoto Urushitani	Molecular targeted therapy for amyotrophic lateral sclerosis Cell biological analysis of neurodegenerative diseases Noninvasive diagnosis of neurological diseases Molecular pathology of cerebrovascular diseases Functional brain image analysis of Nerve rehabilitation
		Associate Professor	Mitsuru Sanada	Research for the pathogenesis of diabetic neuropathy Research for the relationship between chronic inflammation and peripheral neuropathy
		Professor	Yoshihiro Maruo	Molecular genetic analysis of hereditary unconjugated hyperbilirubinemia Polymorphism of UDP-glucuronyltransferase and drug metabolism Genetic analysis of congenital hypothyroidism
B		Associate Professor	Takashi Taga	Clinical study for developing therapeutic approach of pediatric leukemia
Department of Pediatrics	_	Associate Professor	Toshihiro Sawai	Study on diagnosis and treatment of the atypical hemolytic uremic syndrome Elucidation of the disease mechanism of C3 glomerulopathy Research on factors involved in complement dysregulation
		Associate Professor	Katsuyuki Matsui	Study on the relevance of the therapeutic effect, treatment behavior, and QOL for pediatric type 1 diabetes Study on diagnostic accuracy of hormone stimulation test in children

Department / Centre	Division / Unit	Title	Name	Major Study Themes
		Professor	Yuji Ozeki	Etiology and pathophysiology of schizophrenia Cardiovascular adverse effect by psychotropics
Department of Psychiatry	_	Associate Professor	Masahiro Matsuo	I. Imaging of neurophysiology underling cognitive and alerting functions Assessment of dementia risk by use of calculative science technologies applied on bio/medical big data
1 Sycillarly		Associate Professor	Atsushi Yoshimura	Establishing novel biomarkers for post-operative delirium on elderly patients Investigation for decreased quality of life and social function caused by sleep disorder A retrospective observational study associated with electroconvulsive therapy by multiple facilities
		Associate Professor	Noriki Fujimoto	Analysis of regulatory B cells on autoimmune diseases Investigation for the treatment of cutaneous mailgnant tumors Gene editing for treatment of epidermolysis bullosa
Department of Dermatology	_	Associate Professor	Takeshi Kato	Research in treatment of hair disease Research in treatment of malignant skin tumor
		Associate Professor	Takeshi Nakanishi	Skin ulcer Cutaneous allergic disorders
	Division of Gastrointestinal Surgery and General Surgery	Professor	Masaji Tani	Clinical study for the prevention of post operative complications in pancreatectomy Development of immunotherapies for gastrointestinal diseases Study of the pancreatic function Evaluation of mechanisms for the metastasis Study of the intervention for surgical skill Interaction between cancer cells and fibroblasts
		Associate Professor	Tomoharu Shimizu	Study of surgical stress Development of new endotoxin measurement method Studies of treatment for colorectal cancer and inflammatory bowel diseases
		Associate Professor	Hiroya Iida	Assessment of frailty in elderly patients and perioperative intervention Development of fluorescence navigation liver surgenry
Department of Surgery		Associate Professor	Tohru Miyake	Study for Cancer fibrosis. Study for Cancer metastasis. Study for peri operatire management in Colorectal Surgery.
		Professor	Tomoaki Suzuki	Long term outcome of total arterial off-pump CABG The outcome of total arch replacement under mild hypothermia Technical aspect or long-term durability of mitral valve repair Type A aortic surgery: optimal procedure or long-term remodeling
	Division of Cardiovascular Surgery and Thoracic Surgery	Associate Professor	Jun Hanaoka	Minimally invasive surgery with VATS for chest diseases A study of the operation method for lung cancer da Vinch® robotic surgery in general thoracic surgery A study of the identification technique of the interlobar/intersegmental plane Evaluation of pulmonary function before and after lay resection using dynamic X-ray apparatus
		Associate Professor	Takeshi Kinoshita	Basic research in endothelial function of coronary artery bypass grafts Three-dimensional quantitative assessment of mitral valve geometry and development of mitral valve repair technique

Department / Centre	Division / Unit	Title	Name	Major Study Themes
Department of Orthopaedic Surgery	_	Professor	Shinji Imai	I. Improvement of clinical output in arthroscopic shoulder surgery Improvement of clinical output in shoulder arthroplasty Regenerative medicine for injures of articular cartilage and spinal cord
		Associate Professor	Kanji Mori	Research for the ossification of the spinal ligaments Research for the diagnosis and treatment for the disease with spine and spinal cord Research for bone matabolism
		Associate Professor	Mitsuhiko Kubo	I. Improvement of clinical outcome in total knee arthroplasty Research for kinematics of total knee arthroplasty Basic and clinical research for articular cartilage repair Research for pain in osteoarthritis of the knee
		Associate Professor	Takafumi Yayama	Research for ossification process in patients with ossification of spiual ligament Pathological analysis for hypertrophy of ligament tissue
		Professor	Kazuhiko Nozaki	Research for cerebral ischemia Research for cerebral aneurysms Research for cerebral arteriovenous malformations
Department of Neurosurgery	_	Associate Professor	Tadateru Fukami	Research for the multidisciplinary treatment for glioma Research for the safety and the risk of awake surgery Research for the therapeutic indications about neuroendoscopic surgery
		Associate Professor	Atsushi Tsuji	Treatment and pathophysiology for ischemic cerebrovascular disease neuroendovascular treatment Cerebral blood flow and metabolism
Department of Otorhinolaryngology	_	Professor	Takeshi Shimizu	Pathogenesis and regulation of upper airway inflammation Mucus hypersecretion and goblet cell metaplasia Immunology and allergy of upper airway
		Associate Professor	Shigehiro Owaki	Diagnosis and treatment of voice disorder Diagnosis and treatment of headandneck cancer
		Associate Professor	Hideaki Kohzaki	The mechanism and control of epithelial-derived airway allergic diseases The pathophysiological analysis of eosinophilic chronic rhinosinusitis The pathophysiological analysis of Japanese cedar pollen rhinitis
		Associate Professor	Ichiro Tojima	Study of eosinophilic inflammation in upper airway The pathophysiological research in allergic rhinitis Mucus production and its regulation in airway epithelium
Department of Obstetrics and Gynecology	_	Professor	Takashi Murakami	Minimally invasive gynecologic surgery (hysteroscopic, laparoscopic, and robotic surgery) Endometriosis and adenomyosis Reproductive endocrinology and infertility
		Associate Professor	Fuminori Kimura	The regulation of activated primordial follicle Fertility preservation in cancer patients Elucidation of development in endometriosis and adenomyosis Elucidation of pathophysiology of chronic endometritis
		Associate Professor	Shunichiro Tsuji	Maintenance and failure of pregnancy Diagnosis of fetal anomaly using ultrasonography Diagnosis and treatment of cesarean scar syndrome The role of resident microglia to neonatal hypoxic ischemic encephalopathy
		Associate Professor	Kyoto Kasahara	Women's healthcare Osteoporosis in women

Department / Centre	Division / Unit	Title	Name	Major Study Themes
Department of Urology	_	Professor	Akihiro Kawauchi	Research on robotic surgery Research on minimally invasive surgery Research on development of new imaging modality
		Associate Professor	Mitsuhiro Narita	Research on the urological laparoscopic surgery. Research on the treatments of the prostate cancer and the quality of life. Research on the robot assisted surgenry.
		Associate Professor	Kazuyoshi Johnin	Surgery in pediatric urology (Reseach for plastic and laparoscopic surgery) Reserch for voiding dysfunction in children Application of MRI imaging in pediatric urology
		Associate Professor	Susumu Kageyama	Research in urothelial cancer specific molecules Development of new anti-cancer drugs for urologic malignancy Proteomics research in urologic oncology
		Professor	Masahito Ohji	Study for vitreoretinal pathogenesis and development of new approach in vitreoretinal surgery Study for intraocular pharmacokinetics of cytokines Study for pathogenesis in the rat of diabetes model mice
Department of	_	Associate Professor	Yoshitsugu Saishin	Molecular biology of retina Intraocular drug therapy
Ophthalmology		Associate Professor	Osamu Sawada	Pharmacokinetics of intravitreal agents Treatment for diabetic macular edema
		Associate Professor	Masashi Kakinoki	Pharmacokinetics of intravitreal agents. Pharmacokinetics of intravitreal agents in macaque monkeys. New technics of vitreoretinal surgery.
	_	Professor	Hirotoshi Kitagawa	Multimodal in vivo monitoring of ischemia reperfusion injury Cardioprotection by anesthetic agents and opioids
Department of Anesthesiology		Associate Professor	Tomoyoshi Seto	Mechanisms of Anesthesia at the level of molecular interactions between anesthetic and its binding site Elucidation of hydrophobic dehydration process of volatile anesthetic binding of ion-channel." Molecular recognition of optical isomeric anesthetics in ion-channel. Medical application of Modulation of functional protein hydration with D2O.
		Associate Professor	Sei Fukui	MR Spectroscopy (Brain imaging of chronic pain) Voxel based morphometry (Brain imaging of chronic pain) Interdisciplinary pain management of chronic pain Pulsed radiofrequency (PRF) (Minimum invasive therapy of Interventional pain treatment) Resting state functional MRI (Brain imaging of chronic pain)
Department of Radiology	_	Associate Professor	Norihisa Nitta	Evaluation of a newly-developed diagnostic image system using phantoms Fundamental study for the clinical use of new IVR technologies and systems Evaluation of atherosclerotic lesions using MRI.
		Associate Professor	Shinichi Ohta	Fundamental research of IVR for clinical application Research of abdominal diagnostic images
		Associate Professor	Akinaga Sonoda	Difference in tracheal diameter changes during deep breathing in a supine position between restrictive ventilator impairment patients, obstructive ventilator impairment patients and normal respiratory function patients using dynamic chest radiography Difference in the pixel value change of lung field during deep breathing between restrictive ventilator impairment patients, obstructive ventilator impairment patients and normal pulmonary function patients using dynamic chest radiography The effect of botulinum toxin A injection into the perirenal arterial space to treat hypertension
		Associate Professor	Ryuta Ito	Development of magnetic resonance imaging tools for brain morphological and functional analysis

Department / Centre	Division / Unit	Title	Name	Major Study Themes
Department of Oral and Maxillofacial Surgery	_	Professor	Gaku Yamamoto	Study of the osteoblast for regeneration Pathogenesis and treatment of oral tumor Study on the reconstruction of the jaw Study on microbiota of the oral cavity Study of the Sleep apunea syndrome
		Associate Professor	Masashi Yamori	Coral Cancer Am Defomities and Cleft Palate Anti-resorptive Agents-related Osteonecrosis of the Jaw Obstructive Sleep Apnea Syndrome Periodontal Disease Dental Implant
	_	Professor	Ryoji Kushima	Gastrointestinal pathology Diagnostic pathology
Department of Clinical Laboratory Medicine		Associate Professor	Tokuhiro Chano	Clinical application of genetic medicine Analyzing the biological function RBICCI/FIP200 Inventing novel strategies for cancer treatment, applied with novel biomarkers Drug development from targeting RAB39A
Diagnostic Pathology Section	_	Associate Professor	Suzuko Moritani	Diagnostic pathology Pathology of the breast and gynecological organs
	_	Professor	Yutaka Eguchi	(Now in writing)
		Associate Professor	Takahisa Tabata	Study of biological reaction mechanism in sepsis Study of the diagnosis and treatment of multiple trauma
Department of Critical and Intensive Care Medicine		Associate Professor	Yasuyuki Tsujita	Study of cardiac dysfunction and arrhythmia under excessive stress Study of septic organ dysfunction Epidemiological study of cardiovascular shock
		Associate Professor	Mikiko Matsushita	How to off and on the job training of BLS and ALS Role and education of general physician in Japanese format Analysis of social and environmental factors in emergency department attendance
Department of Medical Oncology (Cancer Center)	_	Professor	Yataro Daigo	I. Isolation and functional analysis of cancer-related genes. Elucidation of molecular pathology of cancer by genomics and proteomics analysis. Development of molecular-targeted drugs and cancer vaccines through translational reseach. Development of precision medicine and new cancer biomarkers through translational research.
		Associate Professor	Satoshi Murata	Analysis of mechanisms and development of treatment for metastasis after surgery for gastrointestinal cancer Control over the perioperative tumor microenvironment in gastrointestinal cancers Development of immune cell therapy for solid cancers Hyperthermic Intraperitoneal Chemotherapy (HIPEC)

Department / Centre	Division / Unit	Title	Name	Major Study Themes
Department of	_	Professor	Tomoyuki Tsujikawa	Study on the pathophysiology and treatment of the inflammatory bowel disease. Study on the diagnosis and treatment using balloon assisted enteroscopy. Study on the method of the medical education.
		Associate Professor	Toshiro Sugimoto	Medical diagnosis Avoiding diagnostic errors Rural medicine Clinical electrolyte acid-base abnormalities electrolyte; acid-base abnormalities Development of continuing professional development using ICT
Comprehensive Internal Medicine		Associate Professor	Masato Ohnishi	Pathophysiology and therapy of chronic heart failure Diagnosis and therapy of hypertension in primary care Simulation-based instruction in healthcare professionals
		Associate Professor	Yasuhiro Maeno	Development of effective regional cooperation for medical care of the diabetic patients Development of effective educational techniques for the diabetic or pre-diabetic people
		Associate Professor	Akihiko Ito	Percutaneous endoscopic gastrostomy and management of that patient. Indication and complications of enteral nutrition. Nutritional support team management and multi-occupation collaboration.
	_	Professor	Eiji Mekata	Multimodality therapy for colorectal cancer Development of the resin of the surgical instrument Anticancer drug sensitivity test Oncology (disease state, therapy and community cooperation)
		Associate Professor	Katsuhisa Kikuchi	Three-dimensional analysis of trabecular bone structure of human vertebra in vivo using image data from multidetector row computed tomography
Department of Comprehensive Surgery		Associate Professor	Hiroyuki Ohta	Multimodality therapy for colorectal cancer Clinical study of postoperative complication Development of the resin of the surgical instrument
		Associate Professor	Hiroya Akabori	Study of gastrointestinal surgical stress Development of microwave surgical device Clinical study of the operation method for pancreas
		Associate Professor	Naomi Kitamura	Development of new endotoxin measurement method. Postoperative analgesic effect for laparoscopic cholecystectomy.
Department of Plastic and Reconstructive Surgery	_	Associate Professor	Junko Okano	Development of new therapy of nonhealing skin ulcer using bone marrow cells The role of bone marrow cells on skin homeostasis
Department of Sleep and Behavioral Sciences	1	Special Contract Prpfessor	Hiroshi Kadotani	Clinical research in sleep medicine Epidemiological study in sleep and mental health Development and verification of sleep monitoring sensor device and application
Endoscopy Section	l	Associate Professor	Mitsushige Sugimoto	Acid-related disease (peptic ulcer and GERD) Helicobacter pylori Therapeutic endoscopy
Blood Purification Section	1	Associate Professor	Masami Kanasaki	Blood purification Mechanism of development of diabetic nephropathy
Blood Service Section	_	Associate Professor	Hitoshi Minamiguchi	Phenotypic analysis of hematopoietic stem cell Phenotypic analysis of leukemic stem cell
Clinical Nutrition	_	Associate Professor	Shigeki Banba	I. Indirect calorimetry Energy consumption and cytokines Nutritional therapy in inflammatory bowel diseases
Medical Informatics and Biomedical Engineering Section	_	Associate Professor	Yoshihisa Sugimoto	Medical electronics Medical information system Biomedical engineering for cardiology
Pharmacy		Professor	Tomohiro Terada	Science of individualized pharmacotherapy Clinical pharmacology of drug transporters
		Associate Professor	Shinya Morita	Research on lipid transporters and lipid metabolism Development of methods for measuring lipids

Department / Centre	Division / Unit	Title	Name	Major Study Themes
Medical Safety Section	_	Associate Professor	Ryoichi Mandai	1. in-hospital emergency system
Rehabilitation Section	-	Associate Professor	Narihito Kodama	A study of bone and soft tissue tumors Microsurgical approach for orthopedics and reconstructive surgery A study of the idiopathic interosseous nerve palsy
	_	Professor	Hiromu Kutsumi	Regulatory science Development of innovative medicine Gastroenterological endoscopy
Center for Clinical Research and Advanced Medicine		Associate Professor	Mayumi Kurata	A Recognition Investigation about Living Donor Transplantation.: Analysis of the free description answer of the citizen by the Internet survey Construction of the study entry applicant support system which utilized the Internet Critical Review of Priority Relative-Offers in Revision of Organ Transplant Law
Clinical Education Center for Physicians	_	Associate Professor	Taku Kawasaki	Hip and knee arthroplasty Epidemillogy of rheuamatoid arthritis Locomotive rehabilitation
	Basic Neuroscience Research Unit - Department of Molecular Neuropathology	Professor	Masaki Nishimura	Molecular neuropathology of Alzheimer's disease Development of preemptive medicine for Alzheimer's disease Neuroscience on the principle underlying memory-based behaviors
	Translational Research Unit - Department of Diagnostics and Therapeutics for Brain Diseases	Professor	Ikuo Tooyama	Study on Alzheimer's disease and development of diagnostic and therapeutic methods Prevention and preemptive medicine of dementia Magnetic resonance imaging of neurological diseases Molecular biology on neurological diseases
Molecular Neuroscience Research Center		Special Contract Prpfessor	Walker Douglas Gordon	Studies of transcription factor EB (TFEB) as they relate to defects in lysosomal and autophagy functions leading accumulation of toxic proteins in AD and PD Regulation of the anti-inflammatory ligand CD200 by human neuronal cells in AD and PD Soliscriminating between pathogenic and homeostatic microglia in AD brains: The use of P2RY12 and CD105 as markers The role of O-GlcNAc-modified proteins in modulating neuro inflammation in AD Solid Development of Three dimensional in vitro tissue culture methods for AD research
		Associate Professor	Daijiro Yanagisawa	Research on fluorine-19 MR imaging as a diagnostic tool for Alzheimer's disease Research on pathogenesis and therapeutic targets in Alzheimer's disease Research on diagnosis and treatment for neurodegenerative diseases
	Translational Research Unit - Department of Medical Chemistry	Special Contract Associate Professor	Masaki Mori	Therapeutics for pediatric intractable disease and juvenescence Therapeutics for neurological diseases Regenerative medicine for genetic diseases Jo organogenesis modeling and organ size control Bioinformatics-assisted comprehensive analysis
	Translational Research Unit - Department of Biomedical MR Science	Associate Professor	Akihiko Shiino	Development of molecularly targeted agents Study and programing of diagnostic software for brain MR imaging Magnetic resonance spectroscopy Clinical study in neurological disorders
Research Center for Animal Life Science	_	Professor	Masatsugu Ema	Research about monkey ES and iPS cells Human disease modeling with genetically engineered monkey Research about mouse ES and iPS cells Molecular mechanism about angiogenesis
		Associate Professor	Shinichiro Nakamura	Immunological regulations of endometriosis in non-human primates
Health Administration Center	_	Associate Professor	Emiko Ogawa	Research on the pathogenesis of chronic obstructive pulmonary disease (COPD) Clinical research using COPD cohort data

Department / Centre	Division / Unit	Title	Name	Major Study Themes
Information Technology and Management Center	-	Professor	Takashi Ashihara	Development of new strategy of catheter ablation for refractory arrhythmias Studies on the mechanism of electrical defibrillation and the development of new defibrillator Application of human iPS cell-derived cardiomyocytes to the studies on cardiovascular diseases Studies on cardiovascular diseases by in silico, artificial intelligence, and biomedical engineering
		Associate Professor	Kazutaka Motoyama	studies on star formation process studies on evolution of interstellar medium shigh performance computing
Education Center for Medicine and Nursing	-	Professor	Toshiyuki Ito	1. Medical education
IR Office	_	Associate Professor	Yoshihisa Tsuji	Medical education Pancreatology
Department of Research and Development for Innovative Medical Devices and Systems	-	Special Contract Professor	Toru Tani	Future surgical operation system Robotic navigation surgical operation Less invasive surgical operation Microwave surgical devices Hyperthermia treatment against malignancy
Community Healthcare Education and Research Center	_	Associate Professor	Tomoko Umeda	Fibrinolysis factors (uPA etc.) and adhesion factors (CD44 variant etc.) related to the breast cancer invasion and the metastasis. MRI mapping for the intraductal area of breast cancer Tumor infiltrating cells around of the breast cancer, related to the trastuzumab after neoadjuvant chemotherapy
		Associate Professor	Hiroyuki Naito	The usefulness of the collagen gel droplet embedded culture- drug sensitivity test (CD-DST) for advanced gastric cancer. Overexpression and localization of Cyclin D1 mRNA and antigen in esophageal cancer.
		Associate Professor	Shigemi Nakajima	Community-based medicine General medicine and internal medicine Clinical gastroenterology, specially upper GI tract diseases and functional GI disorders Health check-up and mass screening, specially gastric cancer screening
		Associate Professor	Hiromichi Kawai	(Now in writing)
		Associate Professor	Ryo Nakajima	clinical research of shoulder arthroscopic surgery clinical research of shoulder arthroplasty clinical research of elbow arthroscopic surgery clinical research of rotator cuff fatty degeneration using MRI



Reference for Applicant Selection, etc.

Contact for Entrance Examination, Admissions Office, Shiga University of Medical Science

Seta Tukinowa-cho, Otsu City, Shiga 520-2192, Japan

TEL 077-548-2071

E-mail hqnyushi@belle.shiga-med.ac.jp

https://www.shiga-med.ac.jp/